See discussions, stats, and author profiles for this publication at: https://www.researchgate.net/publication/344844214

Influence of Gelusil Tablet on the Corrosion Behaviour of 18 K Gold in Artificial Saliva Investigated by Electrochemical Studies

Article · October 2020

CITATIONS	S READS					
0	88					
13 autho	ors, including:					
	Susai Rajendran					
St Antony's College of Arts and Sciences for Women, Amala Annai Nagar, Thamaraipadi (Post), Dindigul – 624 005, Tamilnadu, India.						
	549 PUBLICATIONS 3,316 CITATIONS					
	SEE PROFILE					
Some of the authors of this publication are also working on these related projects:						
Project	Project Nanotechnology in the Beverage Industry View project					

corrosion inhibitors View project

Research Article



Open Access

Influence of Gelusil Tablet on the Corrosion Behaviour of 18 K Gold in Artificial Saliva Investigated by Electrochemical Studies

J Catherine Priya Emilie, A Mariya Agnes Deena, K Murugeshwari, M Nagarani, A Nancy, A Nesa Monika, VPoorvasanthiya, I Priyamary, G Priyadharshini, A Raigel, B Rubina and Susai Rajendran*

*PG Department of Chemistry, Corrosion Research Centre, India.

**Corresponding author:* Susai Rajendran, PG Department of Chemistry, Corrosion Research Centre, St Antony'sAmalaAnnai Nagar, Thamaraipadi, Dindigul, (Affiliated to Mother Teresa Women's University, Kodaikanal) India. Email: susairajendran@gmail.com

Citation: J Catherine Priya Emilie, A Mariya Agnes Deena, K Murugeshwari, M Nagarani, A Nancy, A Nesa Monika, V Poorvasanthiya, I Priyamary, G Priyadharshini, A Raigel, B Rubina and Susai Rajendran (2020) Influence of Gelusil Tablet on the Corrosion Behaviour of 18 K Gold in Artificial Saliva Investigated by Electrochemical Studies. J Chem Sci Chem Engg 1(3): 1-6.

Received Date: September 14, 2020; Accepted Date: October 04, 2020; Published Date: October 24, 2020

Abstract

The corrosion resistance of 18 K Gold in artificial saliva (AS), in the absence and presence of Gelusil Tablet has been evaluated by polarization study and AC impedance spectra. Polarisation study reveals that in the presence of Gelusil, LPR value increases and corrosion current decreases. That is in presence of Gelusil, the corrosion resistance of 18 K Gold in artificial saliva increases. AC impedance study reveals that in the presence of Gelusil, R_t value increases and C_{dl} decreases. When Gelusil is added to AS, The LPR value increases from 1746281 Ohmcm² to 28696610hmcm². The corrosion current decreases from 2.166 x 10⁻⁸ to 1.263 x 10⁻⁸A/cm². Further, when Gelusil is added to AS, the Rt Value increases from 113500 to 253200 Ohmcm².Double layer capacitance decreases from 4.493 x10⁻¹¹ to 2.014 x10⁻¹¹F/ cm². The impedance value increases from 5.368 to 5.669. That is in the presence of Gelusil the corrosion resistance of 18 K Gold in AS increases. It is concluded that people clipped with orthodontic wire made of 18 K Gold need not hesitate to take Gelusil orally.

Keywords: Electrochemical studies; Gelusil; artificial saliva; orthodontic wire; 18K Gold;

Introduction

To regulate the growth of teeth, Dentists make use of various types of alloys such as SS 18/8, 316 L, Thermo active etc., After clipping with the wires people orally take so many food items such as milk, soft drinks, juices and tablets. During these intake the orthodontic wires may undergo corrosion apart from the corrosion due to oral environment, namely saliva. Many research scholars are doing research work in this line, measuring the corrosion resistance of wires in saliva and also in presence of food additives and tablets orally taken.

Zhang et al. have investigated the effect of the heat treatment on corrosion and mechanical properties of CoCrMo alloys manufactured by selective laser melting. Their work presents the adhesion properties of Streptococcus mutans on the surface of CoCrMo alloys manufactured by selective laser melting (SLM) and proposes how to regulate the effect of the heat treatment on the corrosion resistance and mechanical properties of CoCrMo alloys manufactured by SLM [1].

The effect of fluoride on the corrosion behavior of nanostructured Ti-24Nb-4Zr-8Sn alloy in acidulated artificial saliva has been investigated by Li et al., Electrochemical studies, such as potentiodynamic polarization and electrochemical impedance spectroscopy (EIS) have been used to evaluate the corrosion resistance of the said alloy. The protective film has been analysed by SEM and X-ray photoelectron spectroscopy (XPS). The study reveals that the superior corrosion resistance of the NS Ti2448 alloy as well as lower pitting sensitivity and higher tolerance to fluoride due mainly to grain refinement [2]. Electrochemical behavior of two dental alloys: palladium alloy (Palidor) and Ni-Cr alloy (Verasoft) in three types of artificial saliva has been investigated by linear and cyclic polarization curves. It has been reported that metallic dental restorations are permanently affected by the factors of the oral environment [3]. Polarization studies have been conducted to investigate bio-corrosion behaviour of Zr39.5Cu50.5Ag4Ti6 metallic glass. The tests were conducted in various simulated artificial body conditions such as artificial saliva solution, phosphate-buffered saline solution, artificial blood plasma solution, and Hank's balanced saline solution. The biocorrosion results of metallic glass were compared with traditional biomaterials. The study has provided bio-compatible properties of Zr39.5Cu50.5Ag4Ti6 metallic glass [4]. Corrosion behaviour of Co-Cr dental alloys processed by alternative CAD/CAM technologies in artificial saliva solutions has been investigated by Savencu et al. Electrochemical studies such as polarisation study, AC impedance spectra and cyclic voltammetry have been employed to note the corrosion resistance of materials and investigation. Computer assisted processing technologies revealed hopeful results, representing a good alternative to traditional manufacturing methods for metallic frameworks for dental prostheses [5]. Dimic et al., have estimated the electrochemical behavior and biocompatibility of ultrafine-grained (UFG) commercially pure titanium (CPTi) and Ti-13Nb-13Zr (TNZ) alloy obtained by high-pressure torsion process. Electrochemical behavior of materials in artificial saliva at 37°C was evaluated by potentiodynamic polarization tests and electrochemical impedance spectroscopy (EIS). The results showed that UFG TNZ alloy showed better corrosion reisistance [6]. Renita D'souza et al. have studied Corrosion Resistance of SS 316L alloy in Artificial Saliva in presence of Sparkle fresh Toothpaste, by electrochemical studies [7]. Agnes Brigitta et al. have investigated Corrosion resistance of SS18/8,Gold18 carat, Gold 22 carat and SS 316L alloy in artificial saliva in the absence and presence of Vitavion Fort Tablet 500mg [8]. Influence of D-glucose on corrosion resistance of SS 316 L in presence of artificial saliva has been studied by Saranya and Rajendran by making use of electrochemical studies [9]. Zhang et al. have investigated the effect of the heat treatment on corrosion and mechanical properties of CoCrMo alloys manufactured by selective laser melting [10].

The present work is undertaken to study the corrosion resistance of orthodontic wire made of 18 K Gold in artificial saliva in the presence of Gelusil Tablet ,a medication used to treat the symptoms of too much stomach acid such as stomach upset, heartburn, and acid indigestion.

Electrochemical studies such as polarisation study and AC impedance spectra have been employed to measure the corrosion resistance.

Materials and Method

Preparation of the Metal specimens

A thin wire of 18 K Gold is used as test material in the present sstudy. The orthodontic wire was encapsulated in TEFLON rod. It was polished to mirror finish and used for electrochemical studies.

Preparation of artificial saliva

The preparation of artificial saliva was done using the composition of Fusayama Meyer artificial saliva (AS). Artificial saliva was prepared in laboratory. The composition of artificial saliva was as follows: KCl - 0.4 g/lit, NaCl - 0.4 g/lit, CaCl₂.2H₂O - 0.906 g/lit, NaH₂PO₄.2H₂O - 0.690 g/lit, Na₂S.9H₂O - 0.005 g/lit, urea – 1 g/lit.

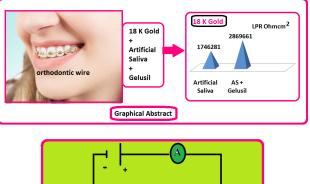
Gelusil Tablet

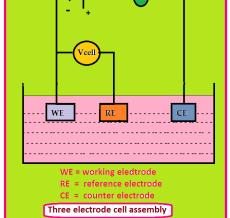
This medication is used to treat the symptoms of too much stomach

acid such as stomach upset, heartburn, and acid indigestion. It is also used to relieve symptoms of extra gas such as belching, bloating, and feelings of pressure/discomfort in the stomach/gut [11].

Potentiodynamic polarization study

A CHI 660 A workstation model was used in the electrochemical studies.Polarization study was carried out using a three electrodes cell assembly (Scheme A).18 K Gold was used as working electrode, platinum as counter electrode and saturated calomel electrode (SCE) as reference electrode. After having done iR compensation, polarization study was carried out at a sweep rate of 0.01 V/Sec. The corrosion parameters such as linear polarization resistance (LPR), corrosion potential Ecorr, corrosion current Icorr and Tafel slopes (ba=anodic Tafel slope and bc= cathodicTafel slope) were measured.





Scheme A. Three electrode cell assembly

Alternating current impedance spectra

AC impedance spectra were recorded in the same instrument used for polarization study, using the same type of three electrode cell assembly. The real part (Z') and imaginary part (Z") of the cell impedance were measured in ohms for various frequencies. The charge transfer resistance (R_t) and double layer capacitance (C_{dl}) values were calculated.

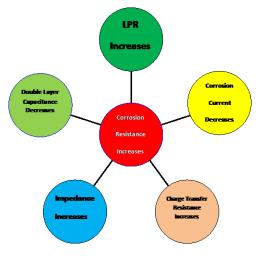
Results and Discussion

Influence of Gelusil on corrosion resistance of 18K Gold alloy in artificial saliva

Corrosion resistance of orthodontic wire made of 18 K Gold alloy in presence of Gelusil Tablet has been investigated by electrochemical studies such as Polarisation study and AC impedance spectra appealing results have been obtained. They are presented and discussed in this section.

It is a fact that when corrosion resistance of a metal or alloy increases, the linear polarization resistance (LPR) value increases and corrosion current (I_{corr}) value decreases. Similarly when corrosion resistance value increases.

Charge transfer resistance value increases, impedance value increases and double layer capacitance value decreases (Scheme B) This is due to the fact that when a protective film is formed on the metal surface the flow of corrosive ions on to the metal surface is prevented. Further the loss of electron from the metal surface is also prevented [12-25].



Scheme B. Correlation among corrosion resistance and corrosion parameters

Analysis of polarization study

The polarization curves of 18 K Gold immersed in various test solutions are shown in Figures 1 and 2. Corrosion resistance of 18 K Gold immersed in artificial saliva in presence of Gelusil is given in the Table 1. The Linear polarization resistance values of 18 K Goldin artificial saliva in the absence and presence of Gelusil tablet are compared graphically in Figure 3.

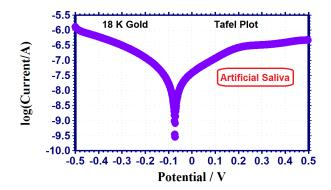


Figure 1: Polarization curve of 18 K Goldimmersed in Artificial Saliva

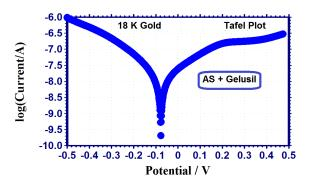


Figure 2: Polarization curve of 18 K Goldimmersedin artificial saliva in the presence of Gelusil



Figure 3: Comparison of linear polarization resistance values of 18 K Gold in artificial salivain the absence and presence of Gelusil

When 18 K Gold is immersed in artificial saliva, E_{corr} (corrosion potential) is -0.072V vs SCE. The corrosion current (I_{corr}) is 2.166 x 10⁻⁸ A/ cm². CathodicTafel slope (b_c) is 6.735 V/decade. The anodic Tafel slope (b_a) is 4.758 V/decade. The linear polarization resistance (LPR) is 1746281 Ohm cm².

Influence of Gelusil

When Gelusil is added to artificial saliva, the corrosion potential (E_{corr}) is -0.076 V vs SCE. The corrosion current (I_{corr}) is 1.263 x 10⁻⁸ A/cm². CathodicTafel slope (b_c) is 6.989 V/decade. The anodic Tafel slope (b_a) is 5.006 V/decade. The linear polarization resistance (LPR) is 28696610hm cm².

It is observed from the Table 1 that when Gelusil is added to AS, The LPR value increases from 1746281 Ohmcm² to 2869661 Ohmcm². The corrosion current decreases from 2.166 x 10^{-8} to 1.263×10^{-8} A/ cm².

This indicates that in presence of Gelusil, the corrosion resistance of 18 K Gold in artificial saliva increases. Hence people clipped with orthodontic wire made of 18 K Gold need not hesitate to take Gelusil orally. **Table1:** Corrosion parameters of 18 K Gold immersed in artificial saliva (AS) in the absence and presence of Gelusil tablet (500 ppm) obtained by polarization study

System	E _{corr} V _{SCE}	b _c V/decade	b _a V/decade	LPR Ohmcm ²	I _{corr} A/ cm ²
Artificial Saliva	-0.072	6.735	4.758	1746281	2.166 x 10 ⁻⁸
AS + Gelusil	-0.076	6.989	5.006	2869661	1.263 x 10 ⁻⁸

Implication

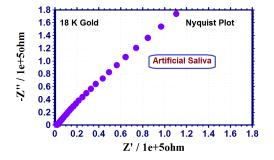
Hence people clipped with orthodontic wire made of 18K Gold need not hesitate to take Gelusil orally.

Analysis of AC impedance spectra

The AC impedance parameters such as charge transfer resistance (R_{t}), double layer capacitance (C_{dl}) and impedance values of 18 K Gold immersed in AS in the absence and presence of Gelusil are given in Table 2. The Nyquist plots are shown in Figures 4 and 6. The Bode plots are shown in Figures 5 and 7. The charge transfer resistance and double layer capacitance values are derived from Nyquist plot. The impedance values are derived from Bode plot.

The charge transfer values of 18 K Gold in artificial saliva in the absence and presence of Gelusil tablet are compared graphically in Figure 8.

When 18 K Gold is immersed in artificial saliva, R_t(charge transfer resistance) is 113500 Ohmcm². C_{dl} (double layer capacitance) is 4.493 x10⁻¹¹ F/cm². Impedance is 5.368 log z/ohm.



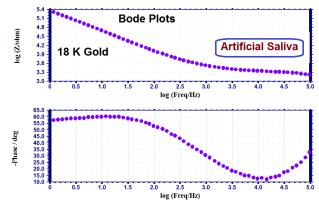


Figure 4: AC impedance spectrum of 18 K Goldimmersed in Artificial Saliva

Figure 5: AC impedance spectrum of 18 K Gold immersed in Artificial Saliva in the presence of Gelusil

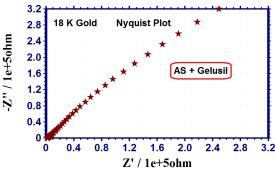


Figure 6: AC impedance spectrum of 18 K Gold immersed in Artificial Saliva (Nyquist Plot)

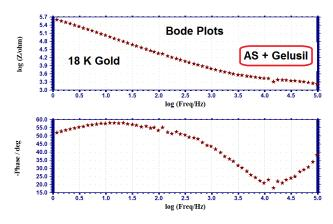


Figure 7: AC impedance spectra of 18 K Gold immersed in Artificial Saliva in the presence of Gelusil (Bode Plots)

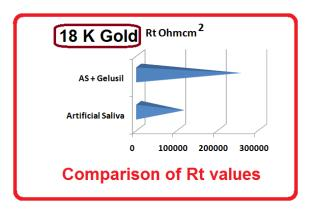


Figure 8: Column chart of charge transfer values of 18 K Gold in the absence and presence of Gelusil

Influence of Gelusil

When Gelusil is added to artificial saliva, the R_t (charge transfer resistance) is 253200 Ohmcm². C_{dl} (double layer capacitance) is 2.014 x10⁻¹¹ F/cm².Impedance is 5.669 log z/ohm.

It is observed from the Table 2 that when Gelusil is added to AS, the R_t Value increases from 113500 to 253200 Ohmcm². Double

Table 2: Corrosion parameters of 18 K Gold immersed in Artificial Saliva (AS) in the absence and presence of Gelusil (500 ppm) obtained by AC impedance spectra

System	R _t Ohmcm ²	C _{dl} F/ cm ²	Impedance Log(z/ohm)
Artificial Saliva	113500	4.493 x10 ⁻¹¹	5.368
AS + Gelusil	253200	2.014 x10 ⁻¹¹	5.669

Implication

Hence people clipped with orthodontic wire made of 18K Gold need not hesitate to take Gelusil orally.

Conclusions

- The corrosion resistance of 18 K Gold in artificial saliva, in the absence and presence of Gelusil has been evaluated by polarization study and AC impedance spectra.
- Polarisation study reveals that in the presence of Gelusil, LPR value increases and corrosion current decreases.
- That is in presence of Gelusil, the corrosion resistance of 18 K Gold in artificial saliva increases.
- AC impedance study reveals that in the presence of Gelusil, R_t value increases and C_{dl} decreases.
- That is in the presence of Gelusil the corrosion resistance of 18 K Gold in AS increases.
- It is concluded that people clipped with orthodontic wire made of 18 K Gold need not hesitate to take Gelusil orally

Acknowledgment

The authors are thankful to their respective managements for their help and encouragement. Special thanks to Rev. Dr. Antony PushpaRanjitham (Superior General), Rev. Sr. ThanaseeliSengole (Asst. General), Rev. Sr. M. Margaret Inbaseeli (College Secretary), Rev. Dr. Pramila (Principal), Rev. Sr. GnanaSoundari (Provincial) and Mrs J.Antony Justina Mary (Vice Principal) for their Prayer and Blessings.

References

- Zhang M, Yang Y, Song C, Bai Y and Xiao Z. Effect of the heat treatment on corrosion and mechanical properties of CoCrMo alloys manufactured by selective laser melting. Rapid Prototyping Journal. 2018;24(7):1235-1244. doi: 10.1108/RPJ-10-2017-0215
- Li J, Bai Y, Fan Z, Yang R, Shujun L, Gao Y, et al. Effect of fluoride on the corrosion behavior of nanostructured Ti-24Nb-4Zr-8Sn alloy in acidulated artificial saliva. Journal of Materials Science and Technology. 2018;34(9):1660-1670. doi: 10.1016/j. jmst.2018.01.008
- AAC Pendefunda, Mocanu C, Forna DA, Ifteni G, Forna CN, Elena L, et al. Study of electrochemical behavior of some dental alloys. Revista de Chimie. 2018;69(6):1598-1602. doi: 10.37358/ RC.18.6.6377
- Kumar S, Anwar R, Ryu W, Park ES and Vincent SK. Biocorrosion Evaluation on a Zr-Cu-Ag-Ti Metallic Glass. IOP Conference Series Materials Science and Engineering. 2018;346(1):012009. doi: 10.1088/1757-899X/346/1/012009
- Savencu CE, Costea LV, Dan ML and Porojan L. Corrosion behavior of Co-Cr dental alloys processed by alternative CAD/ CAM technologies in artificial saliva solutions. International Journal of Electrochemical Science. 2018;13(4):3588-3600. doi: 10.20964/2018.04.40
- Dimic I, Cvijovic-Alagic I, Hohenwarter A, Bajat J and Rakin M. 2018. Electrochemical and biocompatibility examinations of high-pressure torsion processed titanium and Ti-13Nb-13Zr alloy. Journal of Biomedical Materials Research - Part B Applied Biomaterials. 2018 ;106(3): pp. 1097-110 doi:10.1002 jbm.b.33919
- Renita sr, A Chattree and S Rajendran. Corrosion Resistance of SS 316L alloy in Artificial Saliva in presence of Sparkle fresh Toothpaste. Portugaliae Electrochemic Acta . 2017;35(6):339– 350. doi: 10.4152/pea.201706339

layer capacitance decreases from $4.49 x 10^{\cdot11}$ to $2.014 x 10^{\cdot11} \, F/cm^2$. The impedance value increases from 5.368 to 5.669 .

This indicates that in presence of Gelusil, the corrosion resistance of 18 K Gold in artificial saliva increases. Hence people clipped with orthodontic wire made of 18 K Gold need not hesitate to take Gelusil orally.

Helics Group

- Agnes Brigitta V, Thangavelu C and Rajendran S. Corrosion resistance of SS18/8, Gold18 carat, Gold 22 carat, and SS 316L alloy in artificial saliva in the absence and presence of Vitavion Fort tablet 500mg, European Journal of Biomedical and Pharmaceutical Sciences. 2018:5, 864- 871. doi:10.5937/ ZasMat1802182V
- Saranya R, Rajendran S, Influence of D-glucose on corrosion resistance of SS 316 L in presence of artificial saliva. Rasayan Journal of Chemistry.2018:11, 103–110. doi:10.7324/ RJC.2018.1111747
- Zhang M, Yang Y, Song C, Bai Y and Xiao Z. Effect of the heat treatment on corrosion and mechanical properties of CoCrMo alloys manufactured by selective laser melting. Rapid Prototyping Journal. 2018: 24(7), pp. 1235-1244. doi:org/10.1108/RPJ-10-2017-0215
- Nagalakshmi R, Nagarajan L, Rathish R.J, Prabha S.S., Vijaya N, et al. Corrosion Resistance Of SS316l In Artificial Urine In Presence Of D-Glucose. Int. J. Nano. Corr. Sci. Engg. 2014: 1, 39.
- Thangakani J.A, Rajendran S, Sathiabama J, Joany R.M, Rathis R.J and S.S. Prabha, Inhibition of Corrosion of Carbon Steel in Aqueous Solution Containing Low Chloride Ion by Glycine – Zn²⁺ System, Int J Nano Corr Sci Engg. 2014:1:50.
- 13. Nithya A, Shanthy P, Vijaya N, Rathish R.J, Prabha S.S et al Inhibition of Corrosion of Aluminium by an Aqueous Extract of Beetroot (Betanin). Int. J. Nano Corr. Sci. Engg. 2015:2, 1
- Mary A.C.C, Rajendran s, Al-Hashem H, Rathish R.J, et al. Inhibition of Corrosion of Carbon Steel in Aqueous Solution Containing Low Chloride Ion by Glycine – Zn²⁺ System. Int. J. Nano Corr. Sci. Engg. 2015: 1, 42
- Anandan A, Rajendran S, Sathiyabama j and Sathiyaraj D, al saliva Influence of some tablets on corrosion resistance of orthodontic wire made of SS 316L alloy in artificial saliva. Int. J. Corros. Scale Inhibition.2017:6 (2) 132–141. doi : 10.17675/2305-6894-2017-6-2-3
- Akalezi C.O, Ogukwe C.E, Ejele E.A and Oguzie E.E, Mild steel protection in acidic media using Mucuna pruriens seed extract, Int. J. Corros. Scale Inhibition. 2016: 5 (2)132–146. doi: 10.17675/2305-6894-2016-5-2-3

- Onat T.A, Yigit D, Nazır H, Gullu M and Donmez G, Biocorrosion inhibition effect of 2-aminopyrimidine derivatives on SRB, Int. J. Corros. Scale Inhibition.2016:5(3)273–281. doi: 10.17675/2305-6894-2016-5-3-7
- Fouda A.S, El-Morsy M.A, El-Barbary A.A and Lamloum L.E, Study on corrosion inhibition efficiency of some quinazoline derivatives on stainless steel 304 in hydrochloric acid solutions. Int. J. Corros. Scale Inhibition. 2016:5(2) :112–131. doi: 10.17675/2305-6894-2016-5-2-2
- Vigdorovich V.I, Tsygankova L.E, Tanygina E.D, Tanygin A.Yu and Shel N.V, I. Colza oil.Int. J. Corros. Scale Inhibition. 2016:5,(1):59– 65. doi: 10.17675/2305-6894-2016-5-1-5
- Devi P.N , Sathiyabama j, and Rajendran S, Study of surface morphology and inhibition efficiency of mild steel in simulated concrete pore solution by lactic acid–Zn²⁺ system, Int. J. Corros. Scale Inhibition.2017:6(1):18–31. doi:10.17675/2305-6894-2017-6-1-2
- 21. Rajendran S, Kalpana Devi M, A. Peter Pascal Regis ,Scientific PaperA. John Amalraj, J. Jeyasundari And M. Manivannan Electroplating Using Environmental Friendly Garlic Extract- A Case Study. ZaStita Materijala 50. (2009) Broj 3, 131-14
- Rajendran S, Agasta M, Bama Devi R, Shyamala Devi, Rajam K and J. Jeyasundari Corrosion inhibition by an aqueous extract of Henna leaves (LawsoniaInermis L). Zastita Materijala 50. (2009). Broj 2. 77-84
- Rajendran S, Chitradevi P, Johnmary S, Krishnaveni ,Kanchana S, et al. Corrosion behavior of SS 316 L in artificial saliva in presence of electoral. Zastita Materijala. 51(2010). Broj 3.149-158
- 24. Rajendran S, Muthumegala T.S, Pandiarajan M, Nithya Devi P, Krishnaveni A, et al .Corrosion resistance of SS316L in simulated concrete pore solution in presence of trisodiumcitrate. Zaštita Materijala. 52 (2011).Broj 2.85-89
- 25. Gowri S, Jaslin Lara B, Kanagamani B, Kavitha A, Maria Belciya A, Rajendran S, et al. Influence of Metformin Hydrochloride- 250 mg (MFH) tablet on Corrosion Resistance of orthodontic wire made of NiCr alloy in Artificial Saliva. J Chem Sci Chem Engg. 2020: 1(1): 1-10 doi: 10.47890/JCSCE/SRAJENDRAN/2020/10082111